

DATA SHEET

SCREW TYPE

DESCRIPTION

Fike Screw Type holders are adaptable to small high-pressure equipment, such as laboratory pressure set-ups, autoclaves, gas bottles, and other applications too numerous to list.

Standard screw type holders are confined to the DN15 or 1/2" nominal bursting disc size. They consist of three components: the inlet (base), the holddown ring, and the outlet nut.

FEATURES AND BENEFITS

- Available in 30° seat and flat seat arrangements
- Burst pressures up to 690 barg are standard available, higher burst pressures are available with special design units
- Can be provided with male NPT inlet as a standard and can be utilize a muffled outlet, a male or female NPT outlet, or a free outlet
- Other thread specifications such as ISO, BSP, etc. are available on request

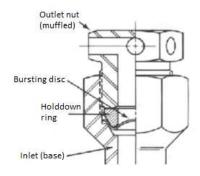
MODEL 1/2-30

The 1/2-30 screw type bursting disc holder utilises the 30° angular seating arrangement and is designed for use with Fike conventional prebulged solid metal discs. The holder is limited to a maximum pressure of 207 bar.

MODEL 1/2-100

The 1/2-100 screw type bursting disc holder utilises the flat seating arrangement, which is characteristic of and for use with Fike conventional forward acting prescored bursting discs. This style of holder has a maximum pressure rating of 690 barg. Special holders, similar to the 1/2-100 type, can be made in other nominal sizes and for pressures up to 6900 barg to the customer's specification.

www.Fike.com





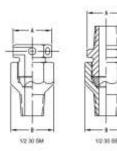
Form No. R.2.38.01-6, March, 2020

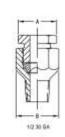
This document is only intended to be a guideline and is not applicable to all situations. Information subject to full disclaimer at http://www.fike.com/disclaimer



DIMENSIONS

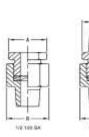
Model	Connections ⁽²⁾		Size across flats (mm)		Height (mm) ± 2
	Inlet	Outlet	Α	В	(11111) ± 2
1/2 - 30 - SA	1/4" NPT	Free	30	36	63
1/2 - 30 - SA	1/2" NPT	Free	30	36	63
1/2 - 30 - SB	1/4" NPT	1/4" NPT	30	36	78
1/2 - 30 - SB	1/2" NPT	1/2" NPT	30	36	78
1/2 - 30 - SM	1/4" NPT	Muffled	30	36	63
1/2 - 30 - SM	1/2" NPT	Muffled	30	36	63

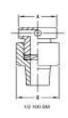




DIMENSIONS

Model ⁽¹⁾	Connec	Size across flats (mm)		Height (mm) ± 2	
	Inlet	Outlet	Α	В	(11111) ± 2
1/2 - 100 - SA	1/4" NPT	Free	30	36	59
1/2 - 100 - SA	1/2" NPT	Free	30	36	59
1/2 - 100 - SB	1/4" NPT	1/4" NPT	30	36	74
1/2 - 100 - SB	1/2" NPT	1/2" NPT	30	36	74
1/2 - 100 - SM	1/4" NPT	Muffled	30	36	59
1/2 - 100 - SM	1/2" NPT	Muffled	30	36	59





 ASME UD available for 1/2" / DN15 P series Flat Seat or 1/2" / DN15 SCRD Flat Seat bursting discs. Consult Fike for more details.

(2) Other thread connections are available on request.

www.Fike.com

Form No R.2.38.01-6, March, 2020